

## Tech How To's Instagram

# Creating an Instagram Account

## Instagram

Phone number, email or username

Password

Log In

Forgot your login details? Get help signing in.

OR

Log in with Facebook



# Creating an Instagram Account

- You can either Log in using your Facebook account or You need to provide an email address or phone number to create an Instagram profile
- You need to create a username and password
- Your username is how others will be able to search and find you on Instagram
- Write your login information in your notes or on a concealed piece of paper so you don't forget!

### Instagram Public Profile & Private

#### **Public Profile**

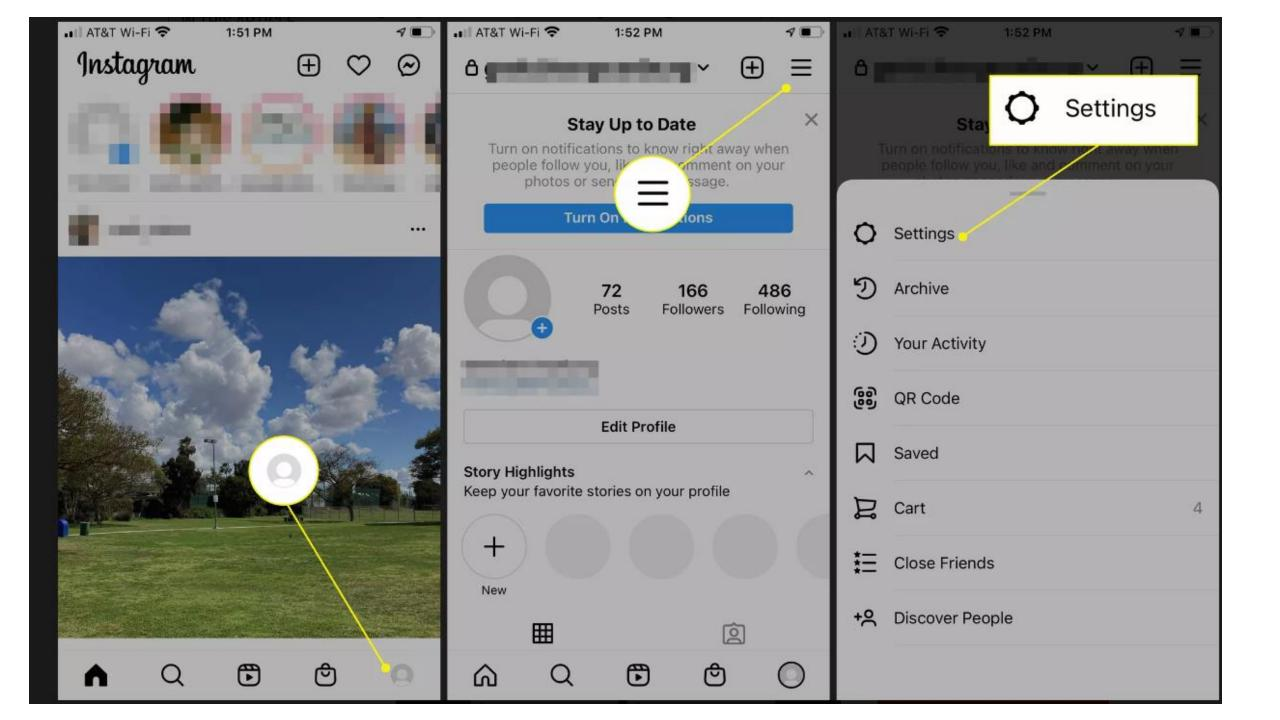
- Everyone on Instagram can see your profile
- Everyone on Instagram can follow you, no one would need the approval of acceptance to follow you
- Everyone on Instagram can see your updates in posts and stories you share

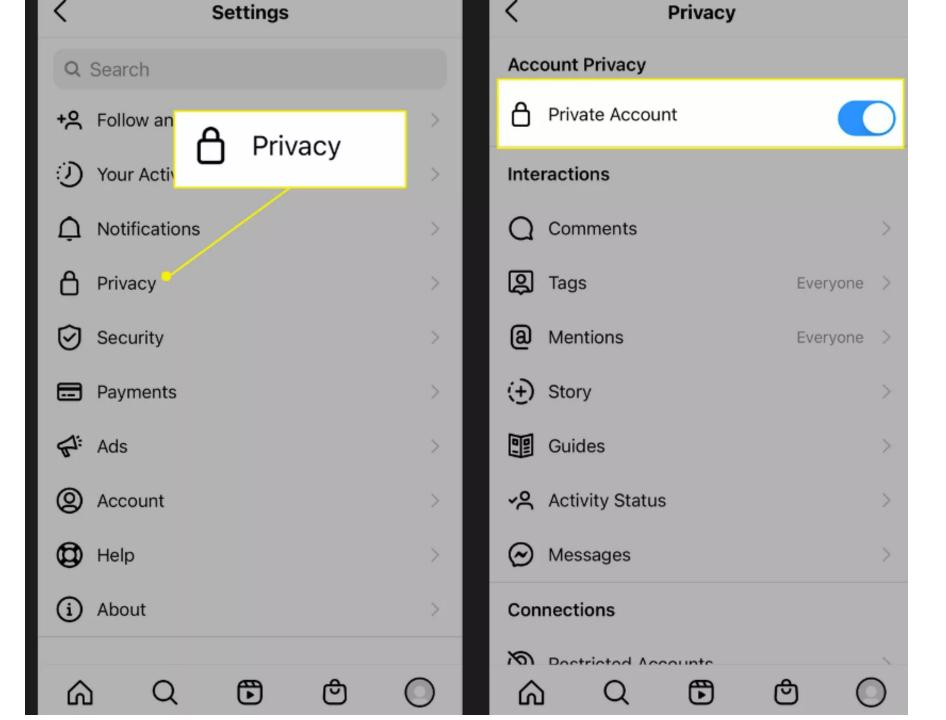
#### **Private Profile**

- Not everyone on Instagram can see your profile
- Only those requests that you accept can see your updates in posts and stories you share

## How To make your Instagram profile Private

- 1. Tap  $\triangle$  or your profile picture in the bottom right to go to your profile.
- 2. Tap  $\equiv$  in the top right, then tap  $\bigcirc$  Settings.
- Tap Privacy.
- 4. Tap next to Private Account to make your account private.





# How to Search for Friends, Family, and Others


 Locate the Search icon at the bottom of the screen on your phone



















Q Search

Cancel

Top

People

Tags

Places

- Next, type in the search bar a person, topic, or brand.
- Type either their username or
- First Name & Last Name

#### SUGGESTED



#### buffer

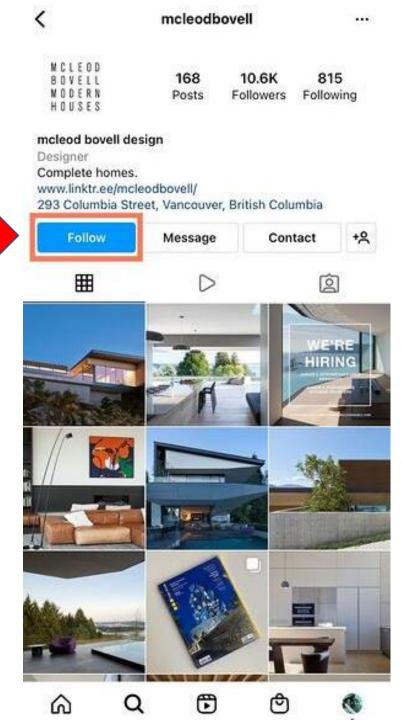
Buffer • Following



#### winifredkristecake

Winifred Kristé Cake • Following

• Once you find the account you are looking for. Click the blue follow button to stay up to date on their newest posts.



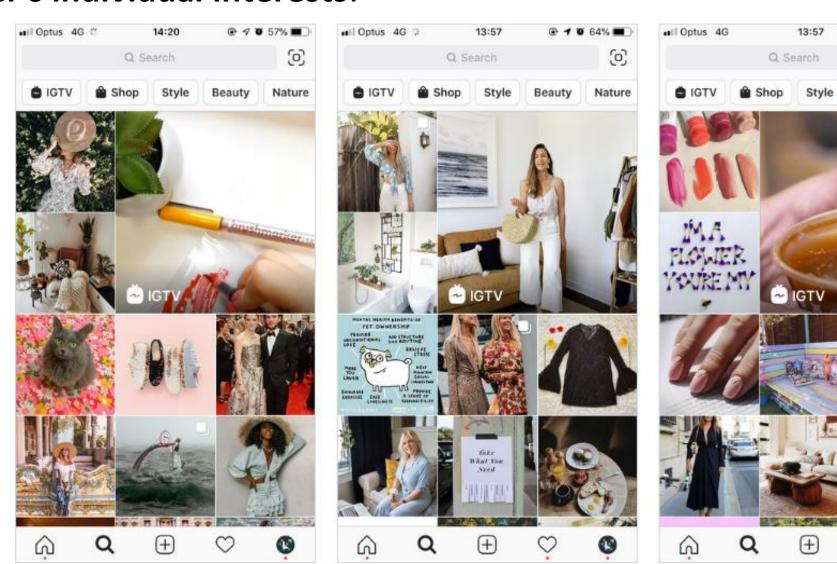
## **Explore Page**

(0)

Nature

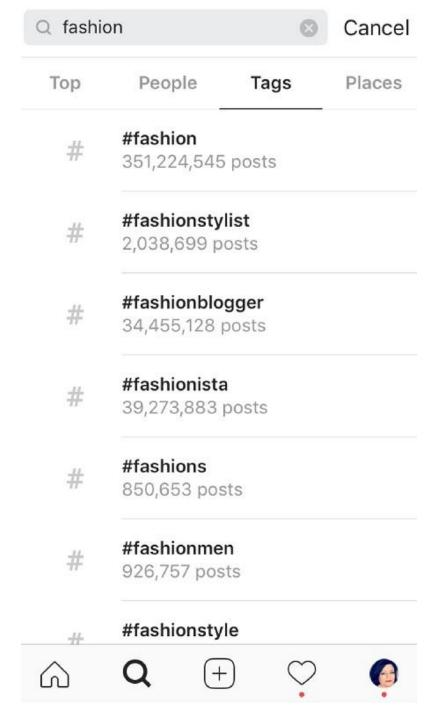
Beauty

 The Explore page on Instagram is a collection of content based on a user's individual interests.



## Hashtags

- Hashtags are a way to find specific topics on Instagram
- Hashtags are way to categorize content.
- If you are looking for specific photos, videos, and accounts based on fashion, you would search " #fashion"
- Anyone can use hashtags and they are encouraged!



## How to interact with Instagram Posts

• You can like, save, or comment on any Instagram post.

• Double tap on the phone's screen or press on the heart to like a

photo



### How to message on Instagram

#### Instagram app for Android and iPhone

- 2. Tap 
  in the top right.
- 3. Select people you'd like to send a message to, then tap **Chat**.
- 4. Type a message. You can also tap (a) to take and send a disappearing photo or video, or \text{\text{\text{\text{\text{\text{\text{disappearing photo or video}}}} from your library.
- 5. Tap Send.

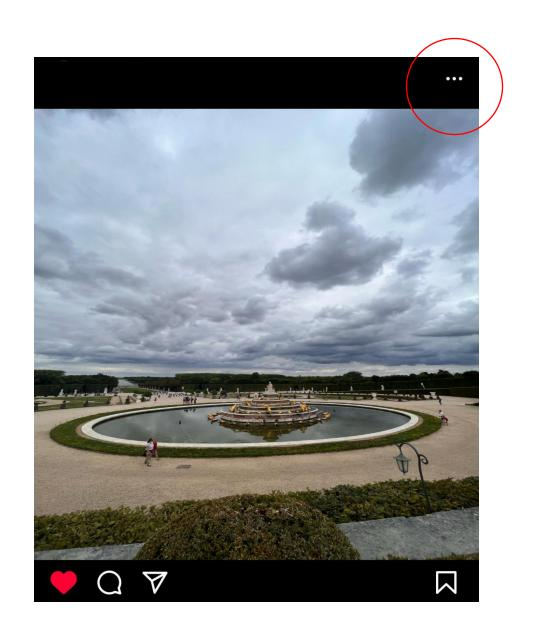
## How to delete a post on Instagram

Instagram app for Android and iPhone and Instagram Lite app for Android

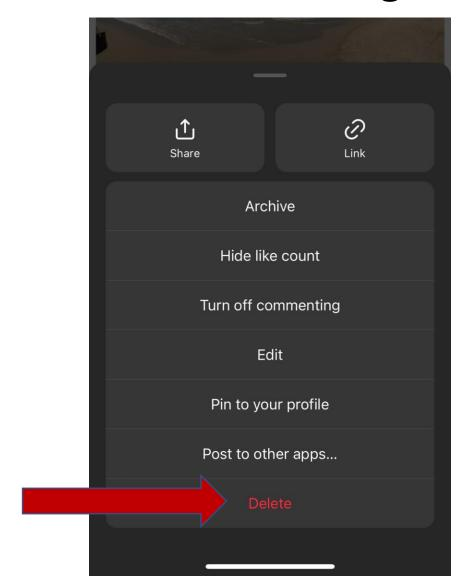
- 1. Choose a post.
- 2. Tap · · · (iPhone) or : (Android) above your post, then tap **Delete**.
- 3. Tap **Delete** again to confirm.

You can also archive posts to hide them from your profile and make it so your followers and other people on Instagram can't see it. When you archive a post, it keeps all its likes and comments.

Step 1: Find and Tap on the 3 horizontal (iPhone) or Vertical (Android) dots



Step 2: A new menu will appear. Tap on the red "delete" button to delete the Instagram post.



## Instagram scams

## Things to watch out for

- People asking you for money who you don't know in person.
- People asking you to send them money or gift cards to receive a loan, prize or other winnings.
- Accounts representing large companies, organizations or public figures that are <u>not verified</u>.
- People claiming to be from Instagram security asking you to provide account information (like your username or password).
- People asking you to move your conversation off Instagram to a less public or less secure setting, such as a separate email.
- People claiming to have a friend or relative in an emergency.

#### Look out for suspicious emails or messages

- Don't trust messages demanding money, offering gifts or threatening to delete or ban your Instagram account.
- Emails from Instagram/Facebook about your account will only come from @mail.instagram.com or @facebookmail.com.

#### Don't click suspicious links

• If you get a suspicious email or message claiming to be from Instagram, don't click any links or attachments.

#### Don't respond to these emails

• Don't answer messages asking for your password, social security number, or credit card information.

#### RSS INSTAGRAM

Search for rss\_ageless

GET EXCLUSIVE ACCESS TO RECIPES,

